


ALL-ENVIRONMENT VINYL WINDOWS



CONSTRUCTION Α NEW WINDOW BUILT F. 0 R EXCEP TIONAL Ρ E RFORMANCE* Т N ΝΥ ENVIRONMENT Α





Consult your window professional for energy-efficient glass packages available for your home and climate zone.

www.alpinewindowsystems.com

WE SELL ENERGY STAR

Superior technology meets exceptional performance in Alpine's 70 Series. Our fusion-welded vinyl frame surrounds Low-E insulating glass** for weathertight protection and increased energy efficiency. This specially constructed frame also contributes to the window's outstanding strength and durability that can only carry one name – Alpine.

Standard Features

- Sturdy 2-5/8" frame depth and integral nailing fin with 1-3/8" or 7/8" fin setback provide compatibility with wood, vinyl and stucco applications.
- Water management system includes offset drainage to the outside with special weep gates to help keep wind, water and insects out.

Sliding windows feature adjustable tandem brass rollers in a non-corrosive housing to provide smooth operation and allow a quick sight line adjustment in the field.

> 3/4" thick (nominal) insulated glass unit with warm-edge technology and exterior glazing.

 (nominal) unit on picture windows and patio doors.

Metal-reinforced at locking rails.

Available in White, Almond and Desert Clay with solid color formulated throughout.


> Inside or outside, removable fiberglass screen for easy cleaning.

The unit size is 1/2" smaller than the rough opening. STC rated windows are available. Contact your local representative for specific test requirements.

Additional Features

Optional PAL lock (shown unlocked) makes it easy to close and lock the window in a single motion.

Optional ADA compliant PAL lock (shown locked) with an adjustable pull cord to disengage the lock.







Alpine 70 Series Vinyl Windows and Patio Doors provide your home with a smart combination of timeless style, enduring strength and easy upkeep. Available in many shapes and sizes, you'll also benefit from the windows' precision-engineered design and construction, which provide superior thermal efficiency and performance.

And the biggest advantages to owning Alpine 70 Series Vinyl Windows? Essential energy savings and maintenance freedom that can help put money back in your pocket and give you more time to do the things you like to do.

For as long as you own your home, Alpine Windows offer you a solid investment with its quality craftsmanship, as well as enhanced curb appeal and added resale value.



A 5 7 1

Single-Hung

- 2-5/8" frame available in White, Almond and Desert Clay offers a thin contemporary profile and achieves a "Light Commercial" window rating for strength.
- Three grid options, as well as continuous frame and mulling options, offer greater design flexibility.
- All locking rails are metal reinforced for strength and durability.
- The standard sweep lock meets the toughest forced entry standards.
- Full-length interlocking meeting rails with double pile weatherstripping reduce the potential for air and water infiltration for enhanced thermal efficiency.
- Side load sash operates on two concealed pre-calibrated block and tackle balances.

A 2 7 2 Horizontal Sliding

- 2-5/8" frame available in White, Almond and Desert Clay offers a thin contemporary profile and achieves a "Light Commercial" window rating for strength.
- Three grid options, as well as continuous frame and mulling options, provide greater design flexibility.
- All locking rails are metal reinforced for strength and durability.
- The standard sweep lock meets the toughest forced entry standards.
- Full-length interlocking meeting rails with double pile weatherstripping reduce the potential for air and water infiltration for enhanced thermal efficiency.
- Adjustable, tandem brass rollers in a noncorrosive housing ensure that the window glides smoothly and allows a quick sight line adjustment in the field.



Alpine offers a 10-year, transferable commercial warranty for parts and labor and a lifetime limited residential parts and labor warranty.[†]



Low-E Glass Option

Our Low-E glass option helps increase your home's comfort while reducing energy consumption throughout the year. Its secret is a thin metallic Low-E coating applied to the second surface of the insulated glass unit.

In summer months, Low-E glass helps block unwanted solar heat penetration to help conserve air-conditioning use.

Warm Climates



A 7 7 0

Picture

- 2-5/8" frame available in White, Almond and Desert Clay offers a thin contemporary profile and achieves a "Light Commercial" window rating for strength.
- Three grid choices, as well as T-bar and mulling capability options, offer greater design flexibility.
- Narrow sight-lines for a clear attractive design.
- 1" thick (nominal) insulated glass unit.
- Special shapes available.

A 1 7 2

Sliding

Patio Door

- Sturdy 4-1/2" frame depth.
- 1" thick (nominal) glazing is standard; triple glazing is available.
- Available in White, Almond and Desert Clay.
- A European-style handle with thumb lock offers easy operation; keyed locks and foot locks are available as an upgrade.
- Independently adjustable dual-point mortise lock.
- Adjustable tandem rollers on a raised aluminum track provide years of smooth, trouble-free operation.
- Metal-reinforced meeting rails and sash provide strength and durability.
- Transoms are available up to 9' wide.
- Three- and four-panel configurations are available.
- Vinyl sheet rock returns also offered.
- Handles available for ADA applications.^{††} (Contractor is responsible to provide ramp to clear sill.)
- Standard retrofit door sizes are in stock. (Consult your sales representative.)









COMFORTABLE DURABLE

SMART





In winter months, Low-E insulating glass reduces heat loss by reflecting warmth back into your home.




DECORATIVE OPTIONS

TO MAKE A HOUSE YOUR HOME

Colors

Alpine's 70 Series Windows are offered in White, Almond and Desert Clay with solid color formulated throughout.



Interior Grids

Decorative grids will lend style and dimension to your windows. Classic grids are available in White, Almond and Desert Clay. All grid selections are offered in Colonial, Prairie and Craftsman patterns in a 5/8" standard flat grid, a 3/4" contoured grid and a 1" contoured grid.

Obscure Glass

Obscure glass styles offer privacy for bathrooms and other areas of your home without blocking the natural light.

2801 78th Avenue East Fife, WA 98424 800.922.6009

www.alpinewindowsystems.com

